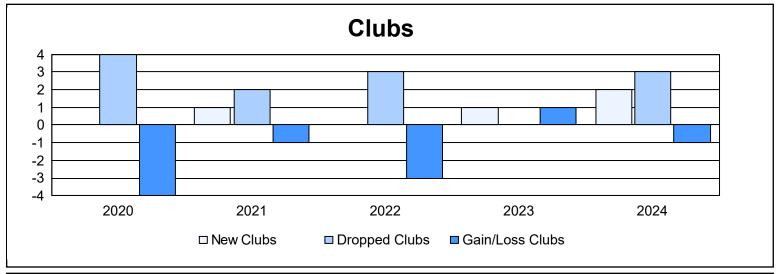
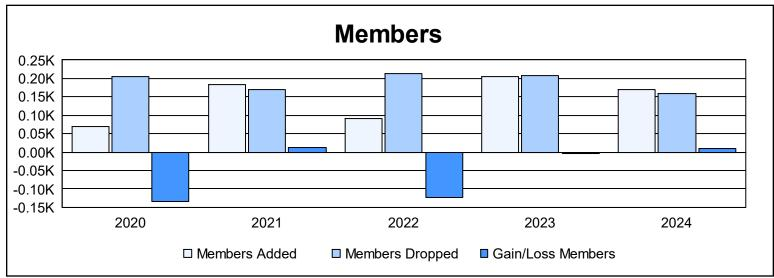
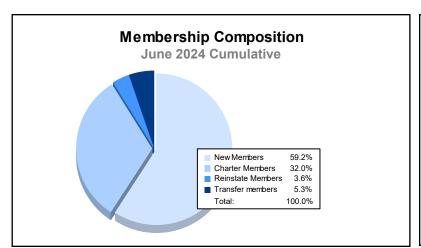
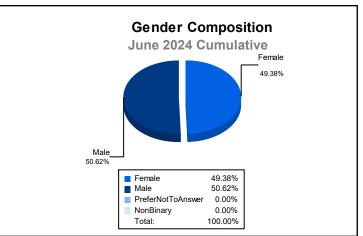
District LC 5 As of June 2024 Cumulative

Year	New Clubs	Dropped Clubs	Gain/ Loss Clubs	New Members	Charter Members	Reinstate Members	Transfer Members	Total Member Added	Total Members Dropped	Gain/ Loss Members
2019-2020	0	4	-4	58	2	3	6	69	204	-135
2020-2021	1	2	-1	147	20	6	11	184	171	13
2021-2022	0	3	-3	64	5	18	3	90	212	-122
2022-2023	1	0	1	129	22	13	42	206	209	-3
2023-2024	2	3	-1	100	54	6	9	169	159	10
Average	1	2	-2	100	21	9	14	144	191	-47









MBR0065 Page 2 of 2 8/14/2024 5:23:42PM